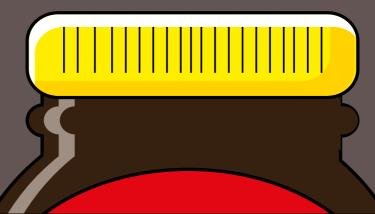


# LIFE AT UNIVERSITY IS MEANT TO BE A MIXTURE OF HARD WORK AND FUN.



It's a place where you make new friends, learn how to stand on your own two feet and forge a career path.

To help make it easier, we have put together this handy guide on how to keep yourself safe, keep your stuff safe and ensure you remain on the right side of the law. Take a couple of minutes of your time to check out this guide – it Marmite just save you in the long run!

Remember, have a great time here in Leicestershire, **relish** the opportunities available to you, stay safe and hopefully we won't ever see you in custardy.

# TT

#### **Ketchup** WITH THIS LIST OF ESSENTIALS. EVERYTHING ELSE IS JUST gravy.

- Contents insurance
- List of possessions including the make, model and serial numbers and photographic records of valuables
- Visibly mark possessions with your name and student ID number
- Register valuables free at www.immobilise.com
- Map of campus to get around safely
- Service times for any night time buses, trains and local taxi f rm numbers and apps
- 0
  - Steering wheel lock
  - Timer switch
  - D-Lock for your bicycle
  - UK Bank or building society account to keep your cash secure rather than lying around
  - List of emergency contacts and bank phone numbers in case your cards are lost or stolen
  - Ensure your details (including next of kin contacts) are up to date with university staff

# **BIKE SECURITY**

# VEHICLE SECURITY

- Park in well-lit areas or areas covered by CCTV where possible, or even in a garage
- Make sure all your vehicles' windows and doors are left secure at all times
- Do not leave valuables on view in your vehicle at any time and remove them where possible
- If you have a keyless car, use a signal blocker
- Never leave your keys in the ignition on icy mornings, or when paying for petrol
- Get a car alarm, steering lock/tracker or immobiliser f tted

THERE'S NO POINT LOCKING THE DOOR AFTER THE

# HOME SECURITY

TRY NOT TO MAKE IT OBVIOUS YOUR PROPERTY IS LIVED IN BY STUDENTS...

Burglars target student properties because they know they are most likely to have many expensive items worth pinching

Don't leave valuables or cash lying around in full sight. Keep them in a safe place

Close curtains or blinds at night or when going out in the evening. Make sure your house looks occupied after dark by leaving lights on or using an automatic timer


Insure your possessions – take photos and write down serial numbers. It's cheaper to insure than replace your stuff


Don't leave packaging from expensive items outside your house. Take it to be recycled or put it in the bin

Keep your windows and doors locked at all times, even when in the property, when you're going upstairs or popping out – even for a minute. Remove the key from the lock

#### HAPPY Hollandaise!

Going away for the weekend or longer? Make sure your doors and windows are locked and valuables are out of sight.





# **ANTISOCIAL BEHAVIOUR**



### CYBER SECURITY



# INTERNATIONAL STUDENTS



YOU CAN CONTACT YOUR LOCAL BEAT OFFICERS OR PROVIDE THEM WITH SOME FEEDBACK. WE LOVE IT WHEN SOMEONE PAYS US A condiment!



If you want to keep up to date with events, appeals and crime prevention advice in your community, register for Neighbourhood Link alerts: